

Absolute Rotary Encoder

E6CP

Absolute Rotary Encoders with Gray Code Output

- Gray code output decreases output errors
- Lightweight plastic housing
- Used with Omron's H8PS
 Cam Positioner, this encoder detects
 operation timing of various automatic
 machines with high precision
- Optical system eliminates brush noise and minimizes errors from temperature fluctuation compared with potentiometers



Ordering Information ___

■ ENCODERS

The encoder with a "-C" in the part number has a cable that terminates in a connector for Omron's H8PS Cam Positioner.

Resolution (pulses/revolution)	Output code	Output form	Supply voltage	Cable termination	Part number
8-bit (256 pulses/revolution)	Gray code	Open collector	5 to 12 VDC	Wire bundle	E6CP-AG3C
			12 to 24 VDC	Connector	E6CP-AG5C-C

■ ACCESSORIES

Description	Part number
Shaft coupler; fits two 6 mm (0.24 in) dia. shafts	E69-C06B
Extension cable, 5 m (16.40 ft) for E6CP-AG5C-C encoder	E69-DF5

■ REPLACEMENT PARTS

Description	Part number
Mounting brackets (set of 3) supplied with each E6CP encoder	E69-FCA-02

Specifications _____

Part number		E6CP-AG3C	E6CP-AG5C-C		
Supply voltage		5 VDC -5% to 12 VDC +10%;	12 VDC -10% to 24 VDC +15%;		
		max. 5% ripple peak-to-peak	max. 5% ripple peak-to-peak		
Current consumpt	ion	90 mA max.	70 mA max.		
Resolution (pulses	s/revolution)	8-bit (256 pulses/revolution)			
Output code		Gray code (binary)			
Applicable Cam P	ositioner	_	H8PS		
Output form		Open collector output			
Output capacity		Applied voltage: 28 VDC Residual voltage: 0.4 V max. at sink current Sink current: 16 mA max.			
Maximum response frequency		5 kHz			
Logic		Negative (H level: 0, L level: 1)			
Accuracy		Within ±1°			
Rotation direction		Output code increases in clockwise direction when viewed from shaft			
Output rise and fall times		1.0 μs max. with 16 V control output voltage, 1 kΩ load resistance and 2 m (6.56 ft) output cable			
Starting torque		10 g-cm (0.14 oz-inch) max.			
Shaft loading Radial		3 kgf (21.7 ft•lbs)			
Axial		2 kgf (14.5 ft•lbs)			
Moment of inertia		10 g-cm² (0.055 oz-inch²) max.			
Maximum rpm		1,000 rpm			
Electrical connecti	ion	Prewired with 2 m (6.56 ft) length cable	Connector		
Weight		Approx. 200 g (7 oz)			
Enclosure rating		IEC: IP50			
Ambient temperature	Operating Storage	-10°C to 55°C (14°F to 131°F) -25°C to 80°C (-13°F to 176°F)			
Ambient humidity		35% to 85% RH			
Vibration resistance		Mechanical durability: 10 to 55 Hz, 1.5 mm double amplitude, in X, Y, and Z directions for 2 hours each			
Shock resistance		Mechanical durability: approx. 100 G in X, Y, and Z directions, 3 times each			
Insulation resistance		10 MΩ minimum at 500 VDC between current-carrying part and housing			
Dielectric strength		500 VAC, 50/60 Hz for 1 minute between current-carrying part and housing			

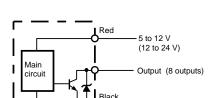
FACD	

OMRON

E6CP

Operation.

■ OUTPUT CIRCUIT DIAGRAM



Wiring

Terminal no.	E6CP-AG5C-C
1	_
2	_
3	Output 2⁵
4	Output 2 ¹
5	Output 20
6	Output 2 ⁷
7	Output 2 ⁴
8	Output 2 ²
9	Output 2 ³
10	Output 26
11	GND
12	Power supply 12 to 24 V
13	0 V (common)

Wire color	EC6P-AG3C
Red	+ power supply
Black	0V (common)
Brown	Output 20
Orange	Output 2 ¹
Yellow	Output 2 ²
Green	Output 2 ³
Blue	Output 2 ⁴
Purple	Output 2⁵
Gray	Output 2 ⁶
White	Output 2 ⁷

Notes:

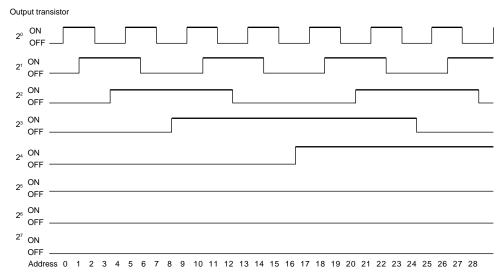
- 1. The output of each bit is from the same circuit.
- 2. Terminals no. 1 and no. 2 are short-circuited.

■ TIMING CHART

Shaft rotation: Clockwise as viewed from the shaft

Output Mode

Revolution direction: CW (as viewed from shaft)



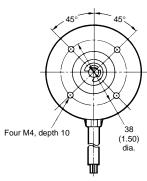
Dimensions

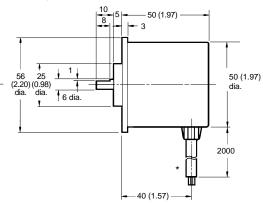
Unit: mm (inch)

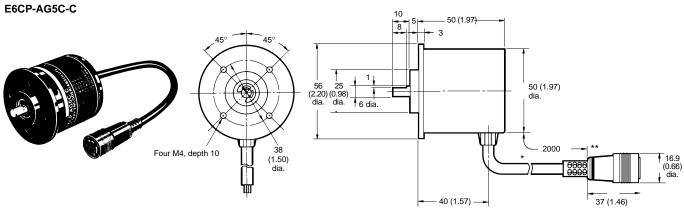
■ ENCODERS

E6CP-AG3C





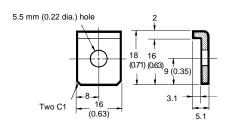


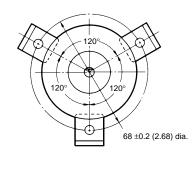


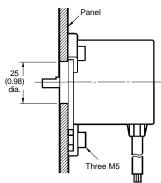
Note:

- **Oil-resistant, vinyl-insulated and shielded cable is 2 m (6.56 ft) long. The E6CP-AG3C encoder terminates with a 6 mm OD wire bundle.
- **E6CP-AG5C-C encoder terminates in a connector that fits the H8PS Cam Positioner.

■ MOUNTING BRACKET E69-FCA-02

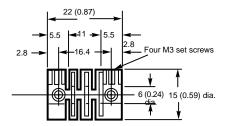






■ ACCESSORIES

Shaft Coupler E69-C06B

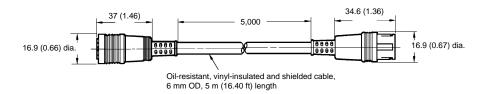


Note:

- Material: Glass-filled polybutadiene terephthalate (PBT).
 Each set screw must be tightened to 2.5 kg-cm (2.17 in-lbs.)

Extension Cable E69-DF5





OMRON. E6CP = = E6CP

NOTE: DIMENSIONS ARE SHOWN IN MILLIMETERS. To convert millimeters to inches divide by 25.4.

OMRON

OMRON ELECTRONICS, INC.

One East Commerce Drive Schaumburg, IL 60173

1-800-55-OMRON

Cat. No. CEDSAX3

10/99

OMRON CANADA, INC. 885 Milner Avenue

Scarborough, Ontario M1B 5V8

416-286-6465

Printed in the U.S.A.